BC Community Health Profile



Sidney

Health starts here – where we live, learn, work and play.

When we think of "health" we often think of health conditions like diabetes or cancer, visits to the doctor's office, or wait times for medical services. But evidence shows that, long before illness, health starts in our homes, schools and jobs. Our health is affected by access to clean water and healthy food, affordable recreational activities, education and employment opportunities.

The provincial government and health authorities are primarily responsible for health by providing health services and promoting healthy living. Local and First Nations governments and community organizations can also play a role in creating the conditions for citizens to make healthier choices and work with partners to promote community well-being. Together we can build healthy and vibrant communities that empower citizens to achieve their best physical and mental health.

The purpose of the BC Community Health Profiles is to provide data that facilitates dialogue about community health.



Saanich Local Health Area



If you have questions about the data in this profile, your community contact is:

Maritia Gully at maritia.gully@viha.ca

Data is provided for your municipality whenever possible, though some is for your local health area (LHA).

<u>Please note</u>: a dash (-) or N/A within a profile indicates that data for that indicator is not available for the community at this time. Profiles are continually updated as new data becomes available.

For more information, visit www.phsa.ca/communityhealth

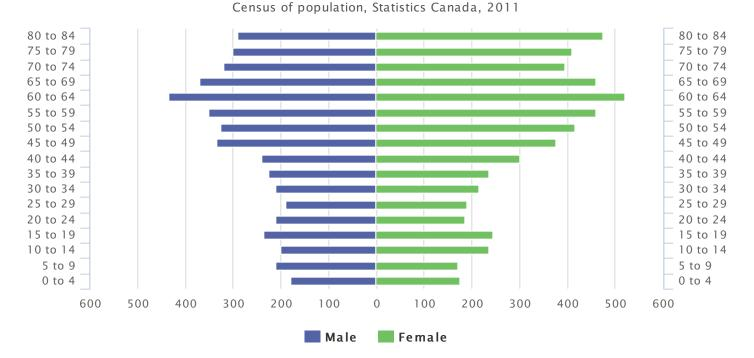
Demographics

Age

The age distribution of your community impacts the supports and services needed in your community. For example, older adults and young families benefit from agefriendly public spaces, like well-maintained sidewalks and rest areas.

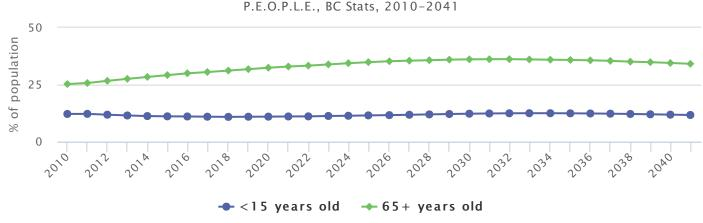
Knowing how your population is expected to change in the upcoming years can help you plan ahead to meet the changing needs of your community.





Population age distribution in Sidney

2



Current and projected youth and seniors populations for Saanich LHA

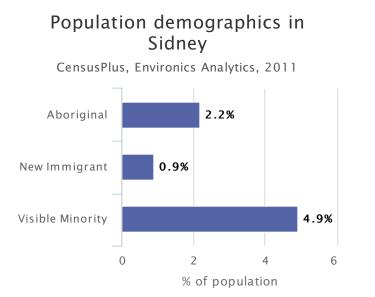
P.E.O.P.L.E., BC Stats, 2010-2041

Diversity

A diverse community is a vibrant community. Different population groups often have different opportunities and challenges in maintaining or improving their health. For example, Aboriginal people and new immigrants often face barriers to good health and access to health services.

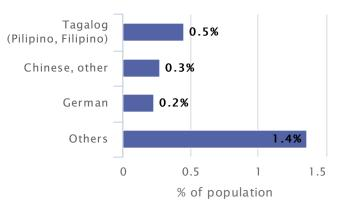
Understanding the unique needs of various cultural groups and people who speak other languages is important for improving overall health in your community.





Top non-official language(s) spoken at home in Sidney

Census of population, Statistics Canada, 2011



Factors that affect health

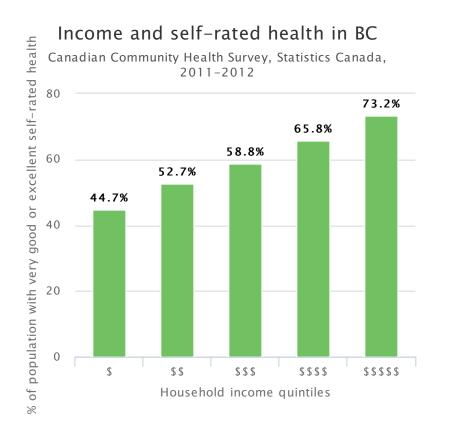
The following section describes some of the factors that influence the health and well-being of our communities. It is important to note that, although these factors impact health in their own right, they are interrelated and work together to contribute towards the health of our communities.

Income

Income greatly impacts health by affecting our living conditions (e.g., adequate housing and transportation options), access to healthy choices (e.g., healthy food options and recreational activities), and stress levels.

Those with the lowest levels of income experience the poorest health and with each step up in income, health improves. This means all segments of the population experience the effect of income on health, not just those living in poverty.

Considering a range of incomes when designing community programs and services can improve access for all.



Average household income CensusPlus, Environics Analytics, 2011

\$68,086 Sidney

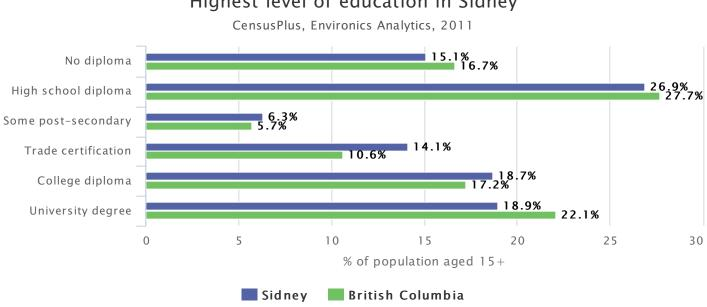
\$78,227

BC average

Education

People with higher levels of education tend to be healthier than those with less formal education. Education impacts our job opportunities, working conditions, and income level. In addition, education equips us to better understand our health options and make informed choices about our health.

Offering or partnering with other organizations to deliver informal education, such as skill-building workshops (e.g., literacy training), can contribute towards improved individual and community health.



Highest level of education in Sidney

Employment

Employment provides income and a sense of security for individuals. Underemployment or unemployment can lead to poorer physical and mental well-being due to reduced income, lack of employment benefits and elevated stress levels. Employment conditions such as workplace safety and hours of work can also impact our health.

Offering fair compensation and safe working conditions, and asking your contractors to do so as well, can improve health in your community.

Unemployment rate

CensusPlus, Environics Analytics, 2011

5.7% Sidney

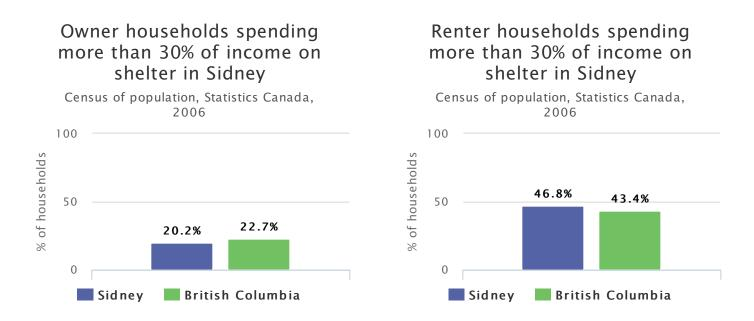


Physical environments

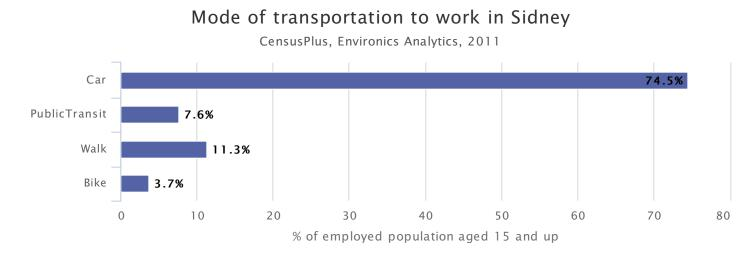
Physical environments can promote healthy behaviours by increasing access to healthy food outlets, affordable housing, walking or biking paths, and smoke-free environments.

How we plan and build our communities can make healthy options, like active transportation, more available, affordable, and accessible for everyone.

By keeping health and physical accessibility in mind when drafting policy and designing physical spaces, communities can help create healthier environments for citizens.



Spending 30% or more of your household income on housing is considered "unaffordable". Households spending 30% of their income on housing are less able to afford healthy food and other basic living costs.



Health services

Access to health services is essential for maintaining and improving our health. Health authorities and the Ministry of Health are responsible for providing quality services that meet the health needs of communities by preventing, diagnosing, and treating illnesses.

Local and First Nations governments, community organizations, and health authorities can work in partnership to help ensure that their communities' health needs are addressed.



Health practitioners are one part of a larger health system that includes many people, facilities, and services that aim to improve health in your community through health care services and health promotion.

Social support

Social support from family, friends, and communities is associated with better health. Having someone to turn to during times of financial or emotional hardship can help to alleviate stress, and caring relationships can protect against health problems. Beyond our immediate social support network, our health is also affected by our sense of community support and connectedness. Community connectedness reflects our commitment to shared resources and systems - for example, our community centres and programs, transportation system, and social safety net.

Through support and provision of social programming, local and First Nations governments, community organizations, and health authorities can increase social support and connectedness in their communities.

In 2011-2012, **68.3% of British Columbians** (aged 12 and up) reported a somewhat strong or very strong sense of belonging to their local community.

Early childhood development

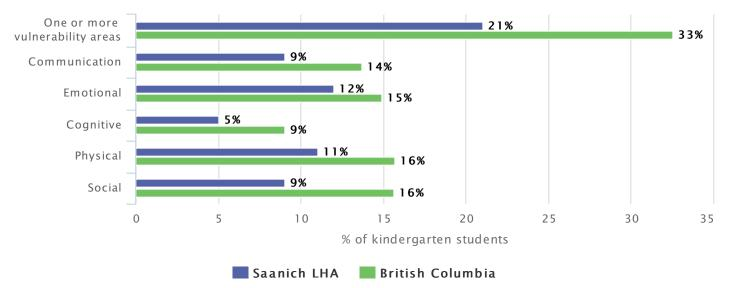
Early childhood development has a profound impact on emotional and physical health in later years. Early experiences help children to develop skills in emotional control, relationship building, self-esteem, and health practices that last throughout their lives.

Offering accessible and affordable programs and services for a diverse spectrum of children and families can help support healthy childhood development in your community.



Vulnerability in early childhood in Saanich LHA

Early Development Instrument, Human Early Learning Partnership, 2011-2013



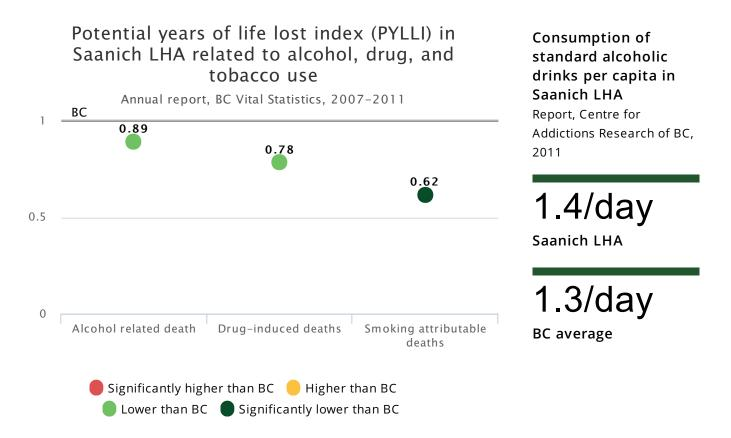
The Early Development Instrument (EDI) is one indicator of healthy childhood development, which measures children in kindergarten in five core areas that are known to be good predictors of adult health, education, and social outcomes: social competence; physical health and well-being; language and cognitive development; emotional maturity; communication skills and general knowledge. The EDI highlights the percentage of children in kindergarten who may be considered vulnerable in one or more of these core areas.

8

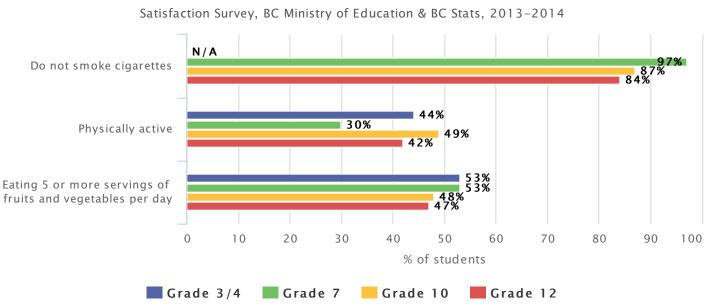
Personal health practices

Personal health practices such as what we eat, how much we drink, how physically active we are, and whether or not we smoke are factors that impact our health. For example, alcohol consumption has been linked to diseases like cancer and kidney disease, and smoking is still a leading cause of death in BC. Health practices are highly influenced by our knowledge of and ability to afford or adopt healthier options.

Supportive social and physical environments can improve everyone's personal health practices. Communities offer programs and services that increase awareness, build skills, and positively influence personal health practices. Local governments have also had success in improving community health by implementing bylaw and zoning restrictions, such as for tobacco.



The Potential Years of Life Lost (PYLL) Index estimates the number of years of life 'lost' to early deaths (i.e., deaths before age 75). The PYLL Index shows early deaths in your LHA that can be attributed to various behaviours, compared to the BC average. For example, a PYLL Index of 1.20 indicates that your LHA average is 20% higher than the BC average.



Health practices that start early in life are likely to continue into adulthood. This graph shows health practices for students in your LHA.

Student health practices in Saanich LHA

Health status and chronic disease

Life expectancy

Life expectancy at birth is the average number of years a newborn can be expected to live, and is a reliable indicator of overall health for populations. Life expectancy can approximate length of life, but does not account for quality of life, which is influenced by health and well-being.



Life expectancy, BC Stats, 2009-2013 85.7 Female 84.3 82.7 Male 80.2 84.2 Total 82.3 10 0 20 30 40 50 60 70 80 90 years Saanich LHA British Columbia

Life expectancy in Saanich LHA

Maternal and infant health

Pregnancy and childbirth have a huge impact on the physical, mental, emotional and socioeconomic health of women and their families. Pregnancy-related health outcomes are influenced by a woman's health and other factors like income, age, race and ethnicity.

Infant mortality rate (<1 year old)

Socioeconomic Profiles, BC Stats, 2008-2012

2 per 1,000 live births

Saanich LHA

4 per 1,000 live births

BC average

Low birth weight rate Annual report, BC Vital Statistics, 2007-2011

61 per 1,000 live births

Saanich LHA



BC average

Injury

7,690

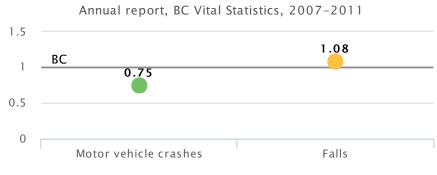
Injury is a major cause of death, disability and hospitalization in BC, especially among children, young adults and seniors. Many injuries occur in motor vehicles, on work sites, and during play. Among seniors, falls and fall-related injuries are responsible for significant impairment, loss of independence, and reduced quality of life, and are frequently a marker for underlying, and often untreated, health problems.

Number of people newly hospitalized for injury in Saanich LHA: — Discharge Abstract Database, BC Ministry of Health, 2006-2011



Hospitalization due to injury incidence rates for Island Health Discharge Abstract Database, BC Ministry of Health, 2005-2013

Potential years of life lost index (PYLLI) in Saanich LHA related to falls and motor vehicle crashes



This indicator contributes to an understanding of the adequacy and effectiveness of injury prevention efforts, including public education, product development and use, community and road design, and prevention and treatment resources.

Significantly higher than BC
Higher than BC
Lower than BC
Significantly lower than BC

Mental health

Positive mental health and well-being is a resource for everyday living, just like our physical health. Having good mental health allows us to stay balanced, enjoy life, cope with stress, and bounce back from major setbacks.

In 2011-2012, **68.7% of British Columbians** (aged 12 and up) reported very good or excellent mental health.



— Canadian Community Health Survey, Statistics Canada, 2015

Chronic disease

One of the biggest challenges to achieving healthy communities is preventing and managing chronic conditions that develop over time, such as respiratory illnesses, high blood pressure, and heart disease. Chronic conditions result from a complex combination of our genetics, health practices, and environments. Understanding community health concerns can help local governments and community organizations, in partnership with health authorities, set priorities for better community health.

Cancer

Cancer is one of the leading causes of death in Canada. Over half of all cancers may be prevented through personal health practices such as healthy eating, physical activity, non-smoking, and reduced sun exposure.

Number of people newly diagnosed with cancer in Saanich LHA: — BC Cancer Registry, BC Cancer Agency, 2008-2012 **2,594**

Diabetes

Type 2 diabetes is the most common type of diabetes (90% of all cases) and usually occurs in adults although rates among children are rising. Some people are at higher risk of developing type 2 diabetes, including those who are overweight and those who are Aboriginal, Hispanic, Asian, South Asian or African.

Heart and Circulatory Illness

Cardiovascular disease is the leading cause of death among Canadian adults, and includes heart attacks, strokes, heart failure, and heart disease. High blood pressure, also called hypertension, contributes to increased risk of cardiovascular diseases as well as chronic kidney disease. High blood pressure can be caused by an unhealthy diet, harmful amounts of alcohol, physical inactivity, or stress.

Mental Illness

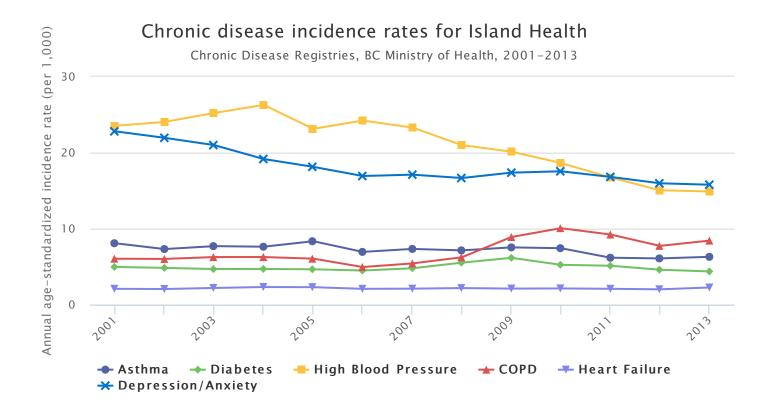
Mental illness refers to diagnosable conditions such as depression, anxiety and bipolar disorder. People with mental illness can thrive with access to appropriate services and support.

Respiratory Illness

Asthma often occurs in those with a genetic predisposition to the illness and can be caused by allergens in the environment, tobacco smoke, chemical exposure in the workplace, or air pollution. Chronic obstructive pulmonary disease (COPD) is a long-term lung disease (including chronic bronchitis and emphysema) that is often caused by smoking.

In one year, number of people in Saanich LHA newly diagnosed with:		
Depression or Anxiety*	737	
Asthma	166	
COPD	198	
High blood pressure	653	
Heart failure	282	
Diabetes (type 1 or 2)	357	
Chronic Disease Registries, BC Ministry of Health, 2013		

* The information available on mental illness shows the number of people who have been diagnosed for the first time with depression or anxiety, which only captures one aspect of mental health in your community. Because these figures are based on diagnosis, they do not capture those individuals who have not sought medical help.



The number of people newly diagnosed with a disease each year is called the incidence. Incidence is often presented as a rate – the number of people who get sick per 1,000 people in the community. The above graph displays how the incidence rates of various chronic conditions have changed over time in your health authority.

As a population ages, the incidence rate of chronic diseases is expected to rise. Age-standardized rates (as shown in this graph) allow you to compare chronic disease rates over time, regardless of an aging population.

Comparison to BC

The summary below highlights how your community is doing compared to the provincial average.

The graph displays the BC average as a black line and your community's data as a coloured bar on either side. The length of the bars represent percent difference between community data and provincial average.

Income (dollars, 2011)	Community	ВС	
Average Household Income	\$68,086	\$78,227	-13.0%
Affordable housing (per cent, 2006)	Community	ВС	
Owners spending >30% income on shelter	20.2	22.7	11.1%
Renters spending >30% income on shelter	46.8	43.4	-8.0%
Education (per cent, 2011)	Community	BC	
High school diploma or higher education	85.0	83.3	1.9%
Employment (per cent, 2011)	Community	ВС	
Unemployment rate	5.7	7.8	26.8%
Active Transportation (per cent, 2011)	Community	вс	
Population walk to work	11.3	6.7	69.5%
Population bike to work	3.7	2.1	75.1%
Life expectancy at birth (years, 2009- 2013)	LHA	BC	
Total	84.2	82.3	2.4%
Female	85.7	84.3	1.7%
Male	82.7	80.2	3.1%
Chronic disease (age-standardized prevalence rate) (per cent, 2013)	LHA	ВС	
Asthma	11.4	10.7	-6.0%
COPD	3.5	6.0	41.9%
Diabetes	4.7	6.1	22.9%
Heart failure	1.0	1.4	29.3%
High blood pressure	17.5	18.4	5.1%

Chronic disease (age-standardized	LHA	BC	
incidence rate) (per 1,000, 2013)			
Asthma	5.9	6.0	2.2%
COPD	4.4	8.3	46.9%
Diabetes	3.8	5.1	25.3%
Heart failure	1.7	2.3	27.7%
High blood pressure	13.8	17.3	19.9%
Maternal and infant health (per 1,000 live births, 2008-2012, 2007-2011)	LHA	ВС	
Infant mortality rate	2	4	58.2%
Low birth weight rate	61	56	-10.2%
Students eating 5 or more servings of fruits and vegetables per day (per cent, 2013-2014)	LHA	ВС	
Grade 3/4	53	52	1.9%
Grade 7	53	48	10.4%
Grade 10	48	44	9.1%
Grade 12	47	42	11.9%
Students who are physically active (per cent, 2013-2014)	LHA	ВС	
Grade 3/4	44	44	0.0%
Grade 7	30	33	-9.1%
Grade 10	49	44	11.4%
Grade 12	42	40	5.0%
Students who do not smoke cigarettes (per cent, 2013-2014)	LHA	ВС	
Grade 7	97	97	0.0%
Grade 10	87	88	-1.1%
Grade 12	84	85	-1.2%
Vulnerability in early childhood (per cent, 2011-2013)	LHA	ВС	
One or more areas of vulnerability	21	33	35.4%

B - Moderate variability (co-efficient of variation (CV) in range 16.6 <= CV <= 33.3). Year to year variation may be moderate. Single year measures and trends should be interpreted with caution.

Glossary

Aboriginal: 'Aboriginal' includes persons who reported being an Aboriginal person - that is, First Nations (North American Indian), Métis or Inuk (Inuit), and/or those who reported Registered or Treaty Indian status registered under the Indian Act of Canada, and/or those who reported membership in a First Nation or Indian band.

Age-standardization: Age-standardized rate are rates that would have existed if the population had the same age distribution as the selected reference population. The BC Community Health Profiles use the 1991 Census of Canada estimates as the reference population, and chronic disease incidence and prevalence rates have been age-standardized using the direct standardization method with five-year age groups.

Alcohol-related deaths: Alcohol-related deaths include deaths where alcohol was a contributing factor (indirectly related) as well as those due to alcohol (directly related).

Chinese, **other:** The Census of Canada reports eight different Chinese languages. If respondents do not specify which Chinese language they speak, the language is recorded as 'Chinese, other'.

Chronic disease: Chronic diseases, also known as non-communicable diseases, are diseases that are persistent and generally slow in progression, which can be treated but not cured. Chronic diseases often have common risk factors, such as tobacco use, unhealthy diet, and physical inactivity. Societal, economic, and physical conditions influence and shape these behaviours and affect chronic disease rates in communities. Note: the information presented in the profiles on chronic diseases shows the number of people who have been newly diagnosed. Because these figures are based on diagnosis they do not capture those individuals how have not sought medical help.

Drug-induced deaths: Deaths due to drug-induced causes. This category of deaths excludes unintentional injuries, homicides, and other causes that could be indirectly related to drug use. Deaths directly due to alcohol are also excluded.

Incidence: The number of people newly diagnosed with a disease in a population during a specific time period is called the incidence. Incidence is often presented as a rate – the number of people who get sick per 1,000 people.

Infant mortality rate: Infant mortality rate is the number of deaths among children less than one year of age per 1,000 live births.

Injury Hospitalization: Acute care hospitalization due to the first occurrence of injury resulting from the transfer of energy (excluding poisoning and other non-traumatic injuries). Poisoning, adverse effects of drugs/medicine, choking, late effects and several other conditions are excluded. Newborns are also excluded.

New Immigrant: 'Immigrant' refers to a person who is or has ever been a landed immigrant or permanent resident in Canada. In the BC Community Health Profiles 'new immigrants' are individuals who, at the time of the National Household Survey (2011), had immigrated to Canada within the past five years (2006 to 2011). **Physically active:** The School Satisfaction Survey reports physical activity differently for younger students than older students to reflect the different requirements outlined in the Ministry of Education's Daily Physical Activity initiative. Students in grades 3/4 and 7 are physically active if they exercised or participated in physical activity in school for at least 30 minutes every day for the last five school days. Students in grade 10 and 12 are physically active if they exercised or participated in physically active if they exercised or participated in physically active if they exercised or participated in physical activity for more than 150 minutes in the past seven days.

Prevalence: The total number of people with a disease in a population during a specific time period is called the prevalence. Prevalence differs from incidence in that it includes people who have been living with the disease for many years. (Incidence only includes people newly diagnosed with a disease in a given time period.) Prevalence is often presented as a rate - the number of people living with a disease per 100 people.

Smoking-attributable deaths: Since death certifications lack complete and reliable data on smoking, estimation techniques are used to approximate the extent of smoking-attributable deaths. Smoking-attributable deaths are derived by multiplying a smoking-attributable mortality percentage by the number of deaths aged 35+ in specified cause of death categories. These categories are comprised of selected malignant neoplasms, circulatory system diseases, and respiratory system diseases.

Standard alcoholic drink: A standard drink is a unit that is used to measure alcohol intake. In Canada, a standard drink is any drink that contains 13.6 grams of pure alcohol or the equivalent of 0.6 ounces of 100% alcohol. (E.g., one 12-ounce can of beer, containing 5% alcohol; one 5-ounce glass of wine, containing 12% alcohol; one and a half-ounce liquor or spirits, containing 40% alcohol.)

Supplementary practitioners: Practitioners who provide services insured through the MSP Supplementary Benefits program or the Midwifery program and who are approved for licensure by their respective Colleges/Associations.

Visible minority: Visible minority refers to whether a person belongs to a visible minority group as defined by the Employment Equity Act. The Employment Equity Act defines visible minorities as 'persons, other than Aboriginal peoples, who are non-Caucasian in race or non-white in colour.'

References

- 1. Statistics Canada. (2015) 2011 Census of population.
- 2. BC Stats. (2015) Sub-Provincial Population Projections P.E.O.P.L.E.
- 3. Environics Analytics. (2014) CensusPlus 2011.
- 4. Statistics Canada. (2015) Canadian Community Health Survey.
- 5. Statistics Canada. (2015) 2006 Census of population.
- 6. BC Ministry of Health. (2011) BC health population, practitioners, services and expenditures by Local Health Area, from MSP.
- 7. Human Early Learning Partnership. (2013) Early Development Instrument.
- 8. Centre for Addictions Research of BC. (2014). BC Alcohol and Other Drug (AOD) Monitoring Project: Alcohol Consumption.
- 9. BC Vital Statistics. (2011) Annual Report.
- 10. BC Ministry of Education & BC Stats. (2015) Satisfaction Survey.
- 11. BC Stats. (2015) Life expectancy.
- 12. BC Stats. (2015) Socioeconomic Profiles.
- 13. BC Ministry of Health. (2015) Population Denominators V2013 and Discharge Abstract Database.
- 14. BC Ministry of Health. (2015) Chronic Disease Registries.
- 15. BC Cancer Agency. (2015) BC Cancer Registry.

Acknowledgements

BC Community Health Profiles were developed by the Provincial Health Services Authority in support of Healthy Families BC in partnership with the Ministry of Health, regional health authorities, the Union of BC Municipalities, and PlanH. These profiles will help inform local government and community organizations on the health and wellbeing of their communities. Healthy Families BC is the Ministry's primary prevention strategy and recognizes the importance of local interests in supporting the creation of environments that promote healthy living.









